

PL-D753 CMOS | SONY IMX421 | HDR MODEL

The Pixelink PL-D753 camera model with the Sony IMX421 3rd generation Pregius CMOS global shutter sensor is ideal for high dynamic range imaging applications requiring both high resolution images and fast frame rates. Available in mono and color, the IMX421 performs well in the NIR range.

HDR imaging is a technique used to render a captured image with a greater dynamic range of luminosity than is possible with standard digital imaging. A key feature of the IMX421 Sony sensor is a Dual ADC mode where each pixel can be read out with two different gains when enabled.

The PL-D753 combines the Dual ADC images into a single hybrid HDR image, directly on camera- thus removing the need for any host processing. Real time on camera HDR is an easy way for the user to gain 6-10dB of additional dynamic range on their image without straining the CPU or requiring additional complex software algorithms.

As with all the Pixelink cameras, the PL-D753 is compatible with Pixelink Capture, our free real-time interactive multicamera software application.

KEY FEATURES























A salar See Constant

TYPICAL APPLICATIONS

- High Speed Inspection
- Security
- Real-time Sports Analytsis
- Medical Imaging
- PCB Inspection

SENSOR	
Sensor	Sony IMX421
Туре	CMOS Global Shutter
Resolution	2.8 MP (1936 x 1464)
Pixel Pitch	4.5 μm x 4.5 μm
Active Area	11 mm diagonal

PERFORMANCE SPECIFICATIONS			
FPN <0.03% of signal			
PRNU <0.4% of signal			
Dynamic Range	72 dB		
Bit Depth	8-bit or 12-bit		
Color Data Formats	Bayer 8, Bayer 12 Packed, Bayer 16, YUV422, RGB24 & BGR24		
Mono Data Formats	Mono 8, Mono 12 Packed & Mono 16		

FRAME RATES			
Resolution	Free Running		
1936 x 1464	141.1 fps		
1280 x 1024	203 fps		
640 x 480	403.8 fps		
* Frame rate will vary based on host system and configuration. ** Above calculations based on fixed frame rate mode			

INTERFACES		
Interface Data Rate	USB 3.0 Micro-B 5Gbps	
Board Level Trigger Connector	8-pin Molex 1.25 mm pitch	
Enclosed Trigger Connector	Hirose round 8-pin	
Trigger	Software and hardware	
Board Level Trigger Input	1 input, 3.3v (with internal pullup resistor)	
Enclosed Trigger Input	1 optically isolated, 5-12V DC at 4-11 mA	
Board Level GPO/Strobe	2 outputs, 3.3V	
Enclosed GPO/Strobe	2 outputs, 3.3V and 1 optically isolated max 40V DC, max 15mA	
GPI	1 input, 3.3v (with internal pullup resistor)	

MECHANICALS	
Dimensions (mm)	55 x 38.5 x 30.29
Weight (g)	35.8 (board level without optics)
Mounting	C-Mount

POWER REQUIREMENTS		
Voltage Required	5V DC (from USB connector)	

ВО	ARD LEVEL GPIO INTERFACE PIN NAME & DESCRIPTION
1	3.3V power output
2	TRIGGER/GPI 3.3V HCMOS input
3	Ground
4	GPO1, 3.3V HCMOS output
5	GPO2, 3.3V HCMOS output
6	Clock, 3.3V (I2C access for OEMs)
7	Data, 3.3V (I2C access for OEMs)
8	No Connection
	Board connector: Molex (8-pin, 1.25mm pitch, vertical) Cable receptacle: Molex 51021-0800; Cable crimp terminals: Molex 50079-8100

ENCLOSED GPIO INTERFACE PIN NAME & DESCRIPTION			
1	VBUS (Power output from USB3 cable)		
2	TRIGGER + (optically isolated)		
3	TRIGGER - (optically isolated)		
4	GPO1 + (optically isolated)		
5	GPO1 - (optically isolated)		
6	GPO1, 3.3V HCMOS output (12C- SCL for autofocus)		
7	GPO2, 3.3V HCMOS output (12C- SDA for autofocus)		
8	Ground (logic and chassis ground)		

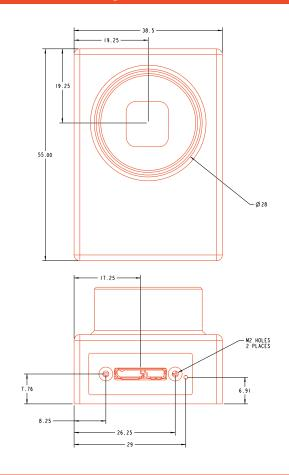
ENVIRONMENTAL & REGULATORY		
Compliance	FCC, CE & RoHS	
Operating Temperature	0°C to 50°C	
Storage Temperature	-45°C to 85°C	

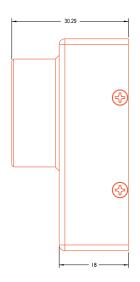
SOFTWARE			
Pixelink Capture	Control & operate multi-camera		
Pixelink SDK	Software Development Kit		
Pixlink μScope Acquisition, analysis & reporting			
3rd. Party U3V Vision Applications			

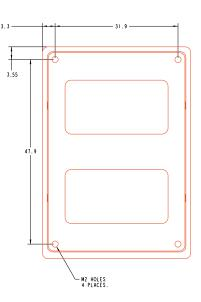
COMPUTER & OPERATING SYSTEM (minimum requirements)				
	Windows	Linux x86	Linux ArmV7	Linux ArmV8
Processor	Intel i5	Intel i5	Arm 7 (32 bit)	Arm8 (64 bit)
Memory	4GB recommended	4GB recommended	2GB	2GB
Hard Drive	150 MB	150 MB	50 MB	50 MB
Operating System	Windows 7/8/10	Ubuntu 16.04 18.04 20.04	Ubuntu 16.04 18.04	Ubuntu 16.04 18.04



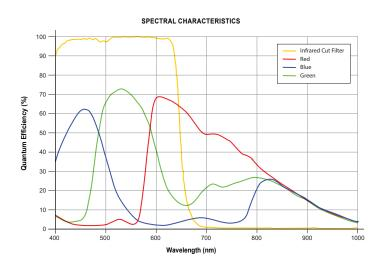
Mechanical Drawing



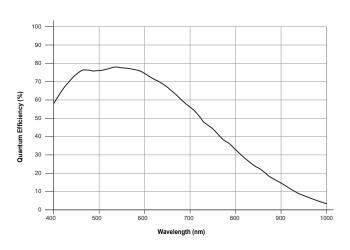




Responsivity Curve - Color



Responsivity Curve - Mono





PIXELINK CAPTURE

Pixelink Capture is powerful multi-camera software application designed to configure "n" number of cameras and stream "n" number of cameras simultaneously in real-time high-quality video viewed in a multi-window environment. It offers options for complex image enhancements such as exposure control and filtering, in addition to multi-camera application testing and configuration.

Pixelink Capture features allows you to measure supporting point, line, circle, rectangle, polyline and polygon measurements while determining pixel location. The user can review and adjust data before exporting the findings to an Excel spreadsheet for further analysis.

Pixelink Capture also has integrated lens control (zoom & focus) for Navitar motorized lenses and accurate autofocus options for Navitar motorized fine focus mechanisms.

PIXELINK SDK

Providing full control of all camera functions, the Pixelink Software Development Kit (SDK) is the software package of choice for developers and system integrators who are integrating Pixelink cameras into their applications. The Pixelink SDK provides access to the full Pixelink Application Programming Interface (API) and provides sample applications, wrappers for many 3rd party controls, such as LabVIEW, along with full documentation.

The Pixelink SDK is compatible with Microsoft Windows and popular Linux platforms. When using the Pixelink SDK, developers can integrate Pixelink cameras into their applications with ease.

AVAILABLE CONFIGURATIONS

PL-D753CU

PL-D753CU-BL

PL-D753CU-T

PL-D753MU

PL-D753MU-BL

PL-D753MU-T

COLOR SPACE

C = Color

M = Mono

NIR = Near Infrared

INTERFACE

F = Firewire

G = 10 **GigE**

U = USB

HOUSING

CS = CS Mount

S-BL = S-Mount Board Level

BL = Board Level

T = Trigger

