

M12B-CYL CMOS | SONY IMX304 | GLOBAL SHUTTER

Ideal for use in any laboratory or industrial setting, Pixelink cameras let you capture highquality images with your existing microscope equipment. We will work with you to choose and integrate the optimal USB 3.0 camera for yourmicroscopy project. Our microscope cameras and associated software are designed to order consistent, superior quality image acquisition and performance.



KEY FEATURES



























TYPICAL APPLICATIONS

- Live Cell Imaging
- Microbiology
- Cell Analysis

- Vision Correction
- Packaging
- Measurements

- Inspection
- Paint Analysis & Dirt Analysis



SENSOR	
Sensor	Sony IMX304
Туре	CMOS Global Shutter
Resolution	12.29 MP (4096 x 3000)
Pixel Pitch	3.45μm x 3.45μm
Active Area	17.6 mm diagonal

PERFORMANCE SPECIFICATIONS		
FPN	<0.03% of signal	
PRNU	<0.4% of signal	
Dynamic Range	70 dB	
Bit Depth	8-bit and 12-bit	
Color Data Formats	Bayer 8, Bayer 12 Packed, Bayer 16 and YUV422	
Mono Data Formats	Mono 8, Mono 12 Packed & Mono 16	

FRAME RATES		
Effective Resolution	Free Running	
4096 x 3000	23.4 fps	
1280 x 1024	66.2 fps	
640 x 480	323.6 fps	
* Frame rate will vary based on host system and configuration. ** Above calculations based on fixed frame rate mode.		

INTERFACES	
Interface Data Rate	USB 3.0 Micro-B 5Gbps
Trigger Mode	Software

MECHANICALS	
Dimensions (mm)	80.88 x Ø54.01 (without lens mount)
Weight (g)	218.5 (without optics)
Mounting	C-Mount

ENVIRONMENTAL & REGULATORY		
Compliance	FCC, CE & RoHS	
Operating Temperature	0°C to 50°C	
Storage Temperature	-45°C to 85°C	

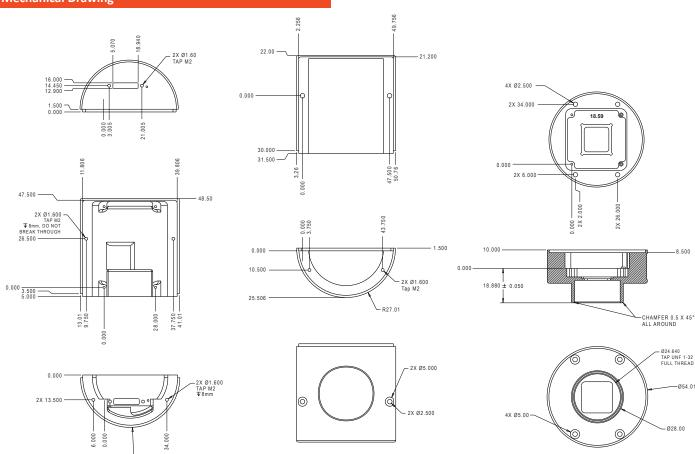
SOFTWARE	
Pixelink Capture	Control & operate multi-camera
Pixelink SDK	Software Development Kit
Pixlink μScope	Acquisition, analysis & reporting
3rd Party U3V Vision Applications	

COMPUTER & OPERATING SYSTEM (minimum requirements)				
	Windows	Linux x86	Linux ArmV7	Linux ArmV8
Processor	Intel i5	Intel i5	Arm 7 (32 bit)	Arm8 (64 bit)
Memory	4GB recommended	4GB recommended	2GB	2GB
Hard Drive	150 MB	150 MB	50 MB	50 MB
Operating System	Windows 7/8/10	Ubuntu 14.04 16.04	Ubuntu 14.04 16.04	Ubuntu 14.04 16.04

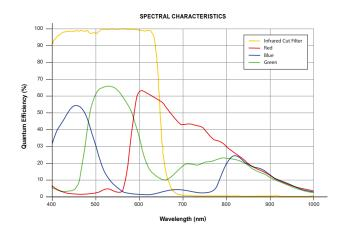
POWER REQUIREMENTS		
Voltage Required	5V DC (from USB connector)	



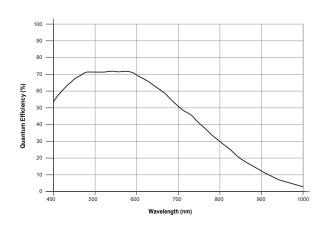
Mechanical Drawing



RESPONSIVITY CURVE - COLOR



RESPONSIVITY CURVE - MONO



PIXELINK CAPTURE

Pixelink μ Scope is a software tool developed for the Microscopy marketplace. It gives users the ability to quickly and easily capture, measure and enhance images. In addition to this it can also correlate image data effectively and output data in a format that can be further analysed by other software packages.

Pixelink μ Scope Essentials (ES) software is an easy-to-use robust image capture tool optimized for productivity. Pixelink μ Scope Standard (SE) Software has added features, making it a highly productive image capture tool for microscope. Pixelink μ Scope Pro (PRO) Software is for users needing more advanced tools for their microscopy requirements. This feature-rich applications includes tools such as z-axis, extended focus imaging, shading correction, and reflected light subtraction.

PIXELINK SDK

Providing full control of all camera functions, the Pixelink Software Development Kit (SDK) is the software package of choice for developers and system integrators who are integrating Pixelink cameras into their applications. The Pixelink SDK provides access to the full Pixelink Application Programming Interface (API) and provides sample applications, wrappers for many 3rd party controls, such as LabVIEW, along with full documentation.

The Pixelink SDK is compatible with Microsoft Windows and popular Linux platforms. When using the Pixelink SDK, developers can integrate Pixelink cameras into their applications with ease.

PIXELINK CAPTURE

Pixelink Capture is powerful multi-camera software application designed to configure "n" number of cameras and stream "n" number of cameras simultaneously in real-time high-quality video viewed in a multi-window environment. It offers options for complex image enhancements such as exposure control and filtering, in addition to multi-camera application testing and configuration.

Pixelink Capture features allows you to measure supporting point, line, circle, rectangle, polyline and polygon measurements while determining pixel location. The user can review and adjust data before exporting the findings to an Excel spreadsheet for further analysis.

Pixelink Capture also has integrated lens control (zoom & focus) for Navitar motorized lenses and accurate autofocus options for Navitar motorized fine focus mechanisms.

AVAILABLE CONFIGURATIONS

M12BC-CYL

M12BC-KIT-CYL

M12BC-SE-CYL

M12BC-PRO-CYL

M12BM-CYL

M12BM-KIT-CYL

M12BM-SE-CYL

M12BM-PRO-CYL

INCLUDED SOFTWARE

KIT= μScope Essentials

SE= μScope Standard

PRO= μScope Professional

HOUSING

CYL = Cylindrical Case

